



English Language Arts Week of: 08/22/2022-08/26/2022

| Remine | lers | <u>Weekly Concepts</u> |
|--|------------------------------|--------------------------|
| Students will have week | ly assessments. Please | <u>Spelling Words:</u> |
| review all weekly conc with them. | epts on a daily basis | an, can, fan, man, pan, |
| Students need to know I Words. | now to write the Spelling | ran |
| Students need to know I | now to read the Sight | <u>Sight Words:</u> |
| Words. | | I, is, you, do, |
| All pages of the homework | • | the |
| have first and last name | | |
| Please print and have re | | <u>Vocabulary Words:</u> |
| worksheets. Attached p | • | Dream |
| worksheets. <u>Homework</u> | <u>is due every Friday!</u> | Partners |
| MONDAY: | | |
| 1. Uppercase letters works | sheet-page 1 | |
| 2. Sight Word "I" Worksh | eet-page 2 | |
| 3. Write spelling words in a | different colors (3x each)-p | age 5 |
| 4. Write vocabulary words | 3x's each | |
| TUESDAY: | | |
| 1. Lowercase letters wa | orksheet- page 4 | |
| 2. Write spelling words | in different colors (3x each | n)-page 5 |
| 3. Define each vocabula | ry term in your own words. | |
| 4. Sight Word "is" Wor | ksheet-page 6 | |
| WEDNESDAY: | | |
| 1. Letters Big and Small W | orksheet (letters A-M)-pag | e 8 |
| 2. Write spelling words 3 t | imes each – page 5 | |
| 3. Practice writing a sente | nce with a picture for each | Vocabulary word. |
| 4. Sight Word "you" Work | sheet-page 10 | |
| THURSDAY: | | |
| 1. Sight Words "do" and "1 | he" Worksheets-pages 11 & | 14 |
| 2. Practice fixing your sen | tences with a picture for ea | ch vocabulary word. |
| 3. Write spelling words 3 t | imes each – page 5 | |
| 4. Letters Big and Small W | orksheet (letters N-Z)-pag | e 13 |
| FRIDAY: | | |
| | <u>Please turn in</u> | |
| | <u>homework in the blue</u> | |
| | <u>folder!</u> | |



| | • Non van all all all all all all all all all a | 0 486 485 486 688 688 888 888 888 888 | | I can very | jump high! |
|------------------------------|---|---|---|----------------------|---------------|
| Trace the word and rea | d the word out loud. | | | | |
| | | | | | |
| Write the word and rea | d the word out loud. | | | | |
| | | | | | |
| | | | | | |
| Cut out the letters at th | e bottom of the page ar | nd paste them in tl | he right squares to | o complete the sente | ence: |
| | e bottom of the page ar | | 1. S. C. S. | o complete the sente | ence: |
| | n jump v | very ł | nigh! | o complete the sente | ence: |
| Write your sight word o | n jump v | very f | nigh! | o complete the sente | ence: |
| Write your sight word o | n jump v on the blank lines to con jump v | very h nplete the sentence 'ery h | nigh! igh! | o complete the sente | ence: |
| Write your sight word of Can | n jump v on the blank lines to con jump v | very h nplete the sentence 'ery h | nigh! igh! | o complete the sente | ence: |
| Write your sight word of Can | n jump v on the blank lines to con jump v | very h nplete the sentence 'ery h | nigh! igh! | o complete the sente | ence: |



| | | | | | FST 650 Smart Start^{ra} Writing Paper |
|----------------------|-----|---|--|-----|---|
| Always do your best! | | | | | Page (5) |
| | چ چ | 3 | | 0., | Frog Street Press, Inc. |

| | | ic | 000 KDL 000 KDL 000 KDL 000 | T | That pig very far |
|-------------|-------------------|----------------|-----------------------------|--------|----------------------|
| Trace the | word and read the | word out loud. | | | 5 is |
| Write the v | word and read the | word out loud. | | 1.1.27 | 1 1-1 |
| | | | | | |

Cut out the letters at the bottom of the page and paste them in the right squares to complete the sentence:

S

Page (6)

very fat! That pig

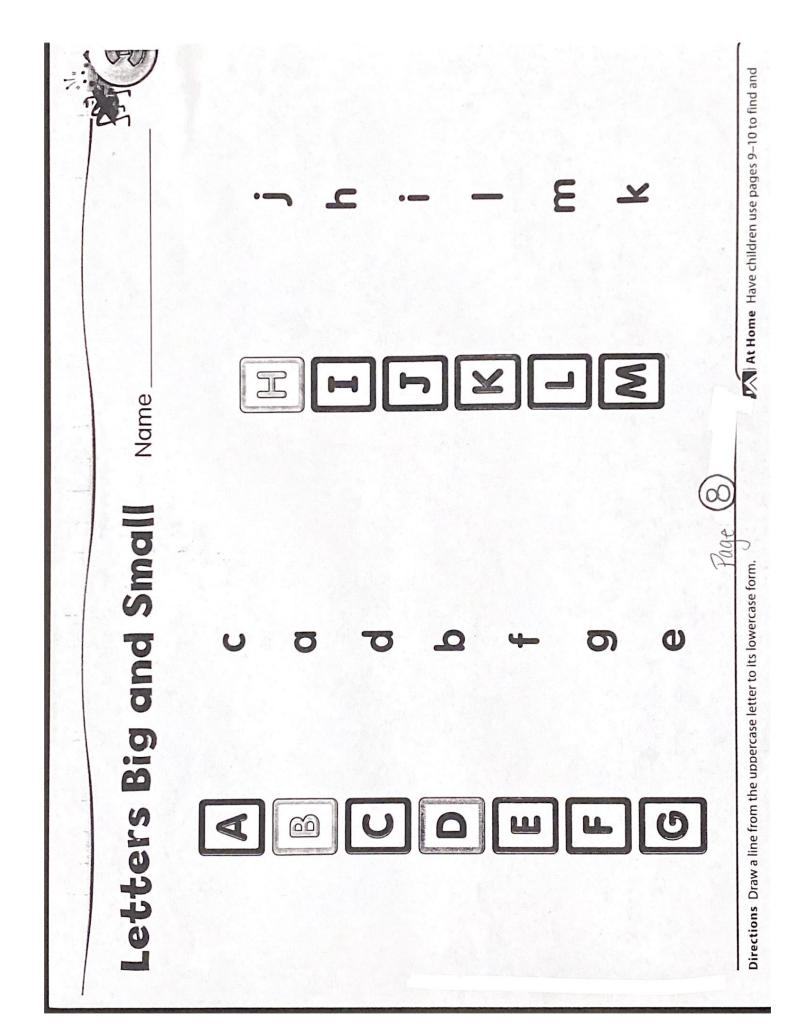
Write your sight word on the blank lines to complete the sentence:

_ __ very fat! That pig _

Write a sentence using your new sight word and read it out loud.

×

Cut out letters ->

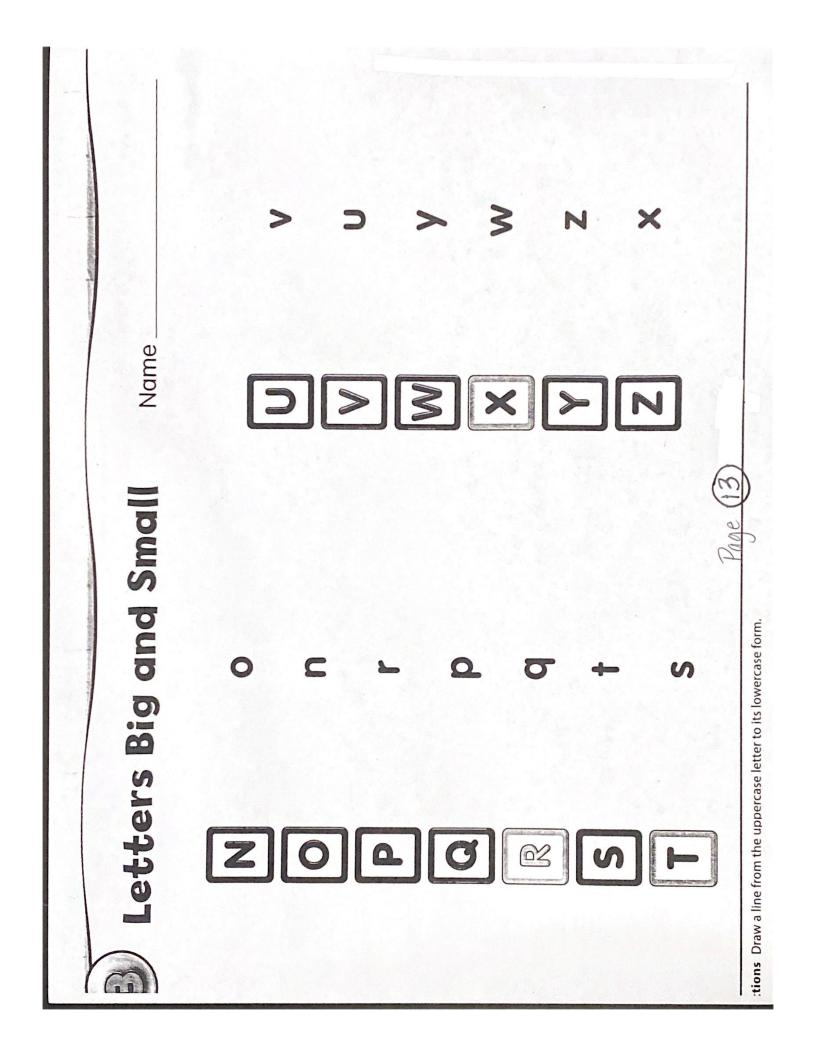


| | Do you like to skip? |
|-----------------------|---|
| Trace the word and | YOU for the word out loud. |
| | L YOU YOU 'YOU |
| / ``` | |
| Write the word and | read the word out loud. |
| | |
| | |
| | |
| Cut out the letters a | t the bottom of the page and paste them in the right squares to complete the sentence: |
| Cut out the letters a | I manual manual second s |
| Do | like to skip? |
| Do | rd on the blank lines to complete the sentence: |
| Do | like to skip? |
| Do | rd on the blank lines to complete the sentence: |
| Do | Iike to skip? rd on the blank lines to complete the sentence: like to skip? |
| Do | Iike to skip? rd on the blank lines to complete the sentence: like to skip? |
| Do | Iike to skip? rd on the blank lines to complete the sentence: like to skip? |

Name: Do you like to swing? Trace the word and read the word out loud. 1 (Write the word and read the word out loud. Cut out the letters at the bottom of the page and paste them in the right squares to complete the sentence: you like to swing? Write your sight word on the blank lines to complete the sentence: you like to swing? Write a sentence using your new sight word and read it out loud.

Hage

(11)



| | | – Can th | ne bird fly? |
|------------------------------|--------------------------------------|-------------------------------|-----------------------|
| | | - "\$ | KĂX |
| | The | | |
| | | - | 2. 1 Lund |
| Trace the word and read t | he word out loud. | 7 | nink 1 |
| | | 100 | |
| Write the word and read th | ne word out loud. | | |
| | | | |
| | | Carlos Art. | |
| | | | |
| | | 46 | |
| Cut out the letters at the b | ottom of the page and paste them in | | omplete the sentence: |
| Cut out the letters at the b | memory housemand | | omplete the sentence: |
| Can | bird fl | y? | omplete the sentence: |
| Can | ne blank lines to complete the sente | у? nce: | omplete the sentence: |
| Can | ne blank lines to complete the sente | у? nce: | omplete the sentence: |
| Can | ne blank lines to complete the sente | y? | omplete the sentence: |
| Can [] | ne blank lines to complete the sente | y? ^{nce:} fly? | omplete the sentence: |
| Can | ne blank lines to complete the sente | y? ^{nce:} fly? | omplete the sentence: |
| Can | ne blank lines to complete the sente | y? ^{nce:} fly? | omplete the sentence: |
| Can | ne blank lines to complete the sente | y? ^{nce:} fly? | omplete the sentence: |